



Communication

Statin Medication Improves Five-Year Survival Rates in Patients with Head and Neck Cancer: A Retrospective Case-Control Study of about 100,000 Patients

Jonas Wüster¹, Max Heiland ¹, Susanne Nahles¹, Robert Preissner^{2,†} and Saskia Preissner^{1,*,†}

- Department of Oral and Maxillofacial Surgery, Charité—Universitätsmedizin Berlin, Corporate Member of Freie Universität Berlin, Humboldt-Universität zu Berlin, and Berlin Institute of Health, Augustenburger Platz 1, 13353 Berlin, Germany; jonas.wuester@charite.de (J.W.)
- Institute of Physiology and Science-IT, Charité—Universitätsmedizin Berlin, Corporate Member of Freie Universität Berlin, Humboldt-Universität zu Berlin, and Berlin Institute of Health, Philippstr. 12, 10115 Berlin, Germany; robert.preissner@charite.de
- * Correspondence: saskia.preissner@charite.de; Tel.: +49-30-450-655-208
- † The authors contributed equally to this work.

Simple Summary: Usually: statins are prescribed to lower cholesterol levels. Besides, various studies showed that statins have beneficial effects on cancer prevention and treatment. We investigated the effect of statin medication in patients with head and neck cancer in a real-world cohort from a federated network of more than 80 healthcare organizations. We created two cohorts diagnosed with head and neck cancer, with similar age, sex, and risk factors like alcohol and nicotine. Cohort I received statins and cohort II did not. Both cohorts contained about 50,000 patients. We performed a survival analysis and found five-year survival was to be significantly higher for cohort I and a lower risk of death, respectively. As our analysis was conducted retrospectively, the results need further clinical research to be confirmed.

Abstract: Introduction: The overall survival among head and neck cancer patients is still low, even in a time of new therapy regimes. Regarding cancer patients' survival, statin use has already proven to be associated with favorable survival outcomes. Our objective was to investigate the influence of statin medication on the overall survival of head and neck cancer patients. Methods: Retrospective clinical data of patients diagnosed with head and neck cancer (International Classification of Diseases codes: C00-C14) were retrieved from a real-world evidence database. The initial cohort was divided into patients with statin medication, who were assigned to building cohort I, and subjects without statin medication, who were assigned to cohort II, both matched by age, gender, and risk factors (nicotine and alcohol abuse/dependence). Subsequently, Kaplan-Meier and risk analyses were performed, and odds and hazard ratios were calculated. Results: After matching, each cohort contained 48,626 patients (cohort I = females: 15,409; (31.7%), males 33,212 (68.3%); mean age \pm standard deviation (SD) at diagnosis 66.3 ± 11.4 years; cohort II = females: 15,432; (31.7%), males 33,187 (68.2%); mean age \pm standard deviation (SD) at diagnosis 66.4 \pm 11.5 years). Five-year survival was found to be significantly higher for cohort I, with 75.19%, respectively 70.48% for cohort II. These findings were correlated significantly with a risk of death of 15.9% (cohort I) and 17.2% (cohort II); the odds ratio was 0.91 (95% CI: 0.881-0.942) and the hazard ratio 0.80 (0.777-0.827). Conclusions: The results indicate that the five-year survival of head and neck cancer patients is significantly improved by statin medication. As this study was conducted retrospectively, our data must be interpreted with caution, especially since other potential influencing factors and the initial tumor stage were not available.

Keywords: statins; head and neck cancer; HNSCC; OSCC; survival; real-world data



Citation: Wüster, J.; Heiland, M.; Nahles, S.; Preissner, R.; Preissner, S. Statin Medication Improves Five-Year Survival Rates in Patients with Head and Neck Cancer: A Retrospective Case-Control Study of about 100,000 Patients. *Cancers* 2023, 15, 3093. https://doi.org/10.3390/ cancers15123093

Academic Editors: Giulia Marvaso and Federico Mastroleo

Received: 21 April 2023 Revised: 30 May 2023 Accepted: 5 June 2023 Published: 7 June 2023



Copyright: © 2023 by the authors. Licensee MDPI, Basel, Switzerland. This article is an open access article distributed under the terms and conditions of the Creative Commons Attribution (CC BY) license (https://creativecommons.org/licenses/by/4.0/).

Cancers 2023, 15, 3093 2 of 10

1. Introduction

Head and neck cancers (HNC) are the seventh-most-common tumors worldwide, including all epithelial malignancies of the oral cavity, pharynx (subdivision into naso-, oro-, and hypopharynx), larynx, nasal cavity, paranasal sinus, and salivary glands [1–3]. Apart from HNC related to heavy tobacco and/or alcohol consumption [2,4], HPV-associated HNC has increased, especially HPV-positive oropharyngeal squamous cell cancer (OPSCC) among younger people [5]. Lately, due to improved radiotherapy, the introduction of concurrent radio-sensitizing systemic therapy and definitive radiotherapy/chemoradiotherapy, the survival of patients with HNC, particularly in HPV-positive OPSCC patients, has increased noticeably [2,5].

With their lipid-lowering characteristics, statins are often used to reduce cholesterol blood levels in heart disease(s) and stroke prevention [6,7]. This effect is achieved through competitive inhibition of the enzyme, 3-hydroxy-3-methylglutaryl-coenzyme A reductase (HMG-CoA reductase; HMGCR), the key enzyme of the cholesterol synthesis pathway [7]. The structural similarity between the acid form of statins and HMG-CoA as the natural substrate of HMGCR allows the inhibition of this process [7]. Normally, the conversion of 3-hydroxy-3-methylglutaryl-coenzyme A (HMG-CoA) into mevalonate is catalyzed by HMGCR [7]. Decreasing mevalonate levels result in a higher expression of low-density lipoprotein (LDL) receptors on the cell surface and consequently, in an increased LDL catabolism [7,8]. In addition, (clinical) data have revealed that some statins are capable of inhibiting the synthesis of LDL in the liver through the prevention of very-low-density lipoprotein (VLDL) synthesis. Furthermore, some statins increase the level of high-density lipoprotein (HDL) [7,9]. Regarding the influence of statins on cancer in general, recent data suggest suppression of tumor growth, metastasis, and induction of apoptosis for statins [10–12]. Moreover, metabolic modulation in tumors has been found to be induced by statins through inhibition of monocarboxylate transporter function [13]. Furthermore, chemopreventive effects on different solid tumors have been detected, which are probably achieved via arresting cell cycle progression, inducing apoptosis, inhibiting angiogenesis, and immunomodulation [11]. Additionally, statins may disrupt the crosstalk of cancer cells and the tumor microenvironment, which inhibits tumor progression [14,15]. Various studies have examined the in vitro effect of statins on head and neck cancer squamous cell carcinomas (HNSCC); here, statins have proven to be (dose-dependent) cytotoxic to HNSCC cells and to have reduced cell viability to less than 50% in HNSCC cell lines [16–20]. Recent in vitro studies suggest that cell cycle regulation and apoptosis follow persistence in the G0/G1 phase of HNSCC cells [21,22]. Clinical data on the influence of statins in cancer patients exist, e.g., for pancreatic cancer [23], lung cancer [24], and gynecological cancer [15], but data for statin use and the potential influence in HNC patients' survival are still rare. Only a few clinical studies have focused on statin use and the potential influence on survival outcomes in HNC. Patients with hyperlipidemia and statin use at the time of diagnosis showed improved overall and cancer-specific survival compared to patients with hyperlipidemia and not taking a statin, as well as patients with hyperlipidemia and no statin use [25]. For HPV-negative HNSCC, Lebo et al. showed that patients with statins had better overall and disease-specific survival than those who were not taking a statin at or before cancer diagnosis [26,27]. Getz et al. confirmed the potential beneficial effect of statin medication on overall survival for patients suffering from HNSCC [28]. Here, a subdivision was made to examine the effect of statins on HPV-negative and HPV-positive tumors separately, revealing new findings: a protective association between statin use and disease-specific death and recurrence that was restricted to HPV-positive patients [28].

Aiming to add further insights to the relationship between statins and HNC, this study investigates the impact of statin medication in HNC patients on the clinical outcome (five-year survival) in a large case-control study. In this context, the TriNetX Global Health Research Network (TriNetX, Cambridge, MA, USA), a real-world database, was selected to gain data on this subject.

Cancers 2023, 15, 3093 3 of 10

2. Materials and Methods

2.1. Ethics Statement

By the local legislation and institutional requirements, no ethical review/approval was required, due to the retrospective nature of the study and the de-identification of the data. Likewise, written informed consent was not required following the national legislation and the institutional requirements.

2.2. Data Acquisition, Inclusion and Exclusion Criteria, and Patient Matching

The TriNetX Global Health Research Network provides access to medical records from more than 80 healthcare organizations (HCOs) in 30 countries, enabling the collection and exchange of longitudinal clinical data between contract research institutes and pharmaceutical companies. At the time of data acquisition, electronic medical records of more than 250 million individuals were collected and available for statistical analysis, as implemented in previous studies [29,30]. The TriNetX database was searched for individuals who were diagnosed with HNC (International Classification of Diseases (ICD)-10 codes C00-C14 5 to 20 years before the access date (27 January 2023)). To be included, patients' medical records had to cover at least five years (1825 days) of follow-up after visiting the HCO for an inpatient encounter. Medical records older than 20 years were not included. Patients with statin medication were assigned to cohort I (subjects with ICD-10 codes C00-C14 and medication of Rosuvastatin, Simvastatin, Fluvastatin, Pravastatin, Lovastatin, Atorvastatin, and Pitavastatin). Further, cohort II was formed of subjects who were diagnosed with ICD-10 codes C00–C14 and no history of statin medication. As in previous studies, one-to-one matching was performed for age, gender, and tobacco and/or alcohol abuse (ICD-10: Z87.891, F10.1, or F10.2) to receive randomized conditions as closely as possible by obtaining cohorts with similar covariate distributions [29,30].

2.3. Data Analysis

The primary outcome was defined as "death" with subsequent calculation of Kaplan–Meier survival analysis, Cox proportional hazards regression, risk ratios (RR), odds ratios (OR), and hazard ratios (HR) for each cohort. Data analysis was limited to a period of 5 years after the first HNC diagnosis, as patients are regarded as healed in case of absence/no recurrence of HNC or metastases within the defined period. Statistical analysis was performed using the log-rank test, whereby the probability level for statistical significance was set at 5% (p = 0.05). Before matching, 136,755 patients were assigned to cohort II. Subsequently, with one-to-one matching, the same number of patients as in cohort I (n = 48,626 patients) were assigned to cohort II (Figure 1).

Cancers 2023, 15, 3093 4 of 10



CONSORT 2010 Flow Diagram

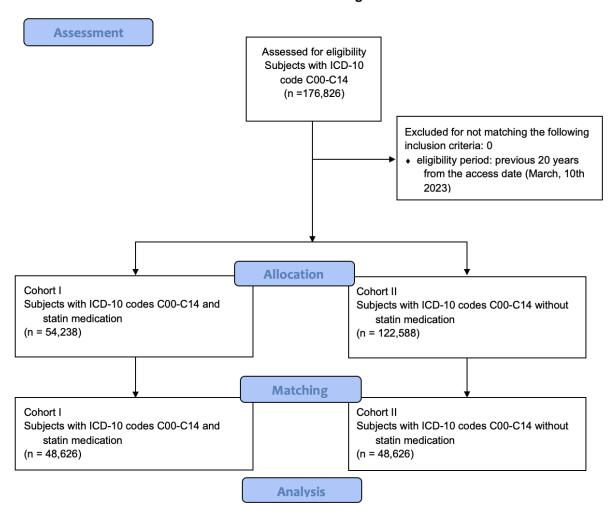


Figure 1. Modified CONSORT flowchart.

3. Results

3.1. Assessment, Allocation, and Matching

Overall, 176,826 patients from 73 HCOs met the inclusion criteria (ICD-10 codes C00-C14) and could be retrieved from the database. Firstly, cohort I was defined by the use of statins, which led to a cohort of 54,238 patients (females: 16,966 (31.3%), males 7309 (68.7%), mean age \pm standard deviation (SD) 67.7 \pm 11.2 years). All patients who met the inclusion criteria and had no history of statin medication were assigned to cohort II, resulting in a cohort of 122,588 patients (females: 37,309 (33.0%), males 82,100 (67.0%), mean age 58.5 \pm 16.7 years). Subsequently, using propensity score matching, 48,626 patients were assigned to each cohort, which led to cohorts as follows:

Cohort I with 15,409 (31.7%) females, 33,212 (68.3%) males and a mean age at diagnosis of 66.3 ± 11.4 years. Within the cohort, I, 5710 patients (11.7%) with ICD-10 code Z87.891, 2088 patients (4.3%) with ICD-10 code F10.1, and 1689 patients (3.5%) with ICD-10 code F10.2 were found.

Cancers 2023, 15, 3093 5 of 10

Cohort II with 15,432 (31.7%) females, 33,187 (68.2%) males and a mean age of 66.4 ± 11.5 years. Here, 5596 patients (11.5%) with ICD-10 code Z87.891, 2047 patients (4.2%) with ICD-10 code F10.1, and 1658 patients (3.4%) with ICD-10 code F10.2 were found. The patient characteristics of cohort I and cohort II, before and after matching, are listed in Table 1.

Table 1. Characteristics of cohort I and cohort II, before and after matching for age, gender, tobacco
use, and alcohol abuse. Note that some patients have indeterminate gender.

Patients (n)	Before Matching				After Matching			
	Cohort I	Cohort II	<i>p</i> -Value	Standardized Mean Difference	Cohort I	Cohort II	<i>p</i> -Value	Standardized Mean Difference
Total	54,238	122,588	< 0.001	0.582	48,626	48,626	0.189	0.008
Female	16,966 (31.3%)	37,309 (33.0%)	< 0.001	0.038	15,409 (31.7%)	15,432 (31.7%)	0.874	0.001
Male	37,309 (68.7%)	82,100 (67.0%)	< 0.001	0.038	33,212 (68.3%)	33,187 (68.2%)	0.863	0.001
Mean age at diagnosis (years)	66.7	58.5			66.3	66.4		
Standard deviation	11.2	16.7			11.4	11.5		
ICD-10 Z87.891	11,307 (20.8%)	5935 (4.8%)	< 0.001	0.0492	5710 (11.7%)	5596 (11.5%)	0.254	0.007
ICD-10 F10.1	2839 (5.2%)	2935 (2.4%)	< 0.001	0.149	2088 (4.3%)	2.047 (4.2%)	0.515	0.004
ICD-10 F10.2	2348 (4.3%)	2520 (2.1%)	<0.001	0.129	1689 (3.5%)	1658 (3.4%)	0.586	0.003

3.2. Patient Survival

During the five-year observation period after the initial diagnosis of HNC, 7719 patients in cohort I and 8344 patients in cohort II died. These findings correlate with a risk of death of 15.9% (cohort I) and 17.2% (cohort II). The survival probability at the end of the time window was 75.19% for cohort I and 70.48% for cohort II, as seen in Figure 2. The related risk ratio (RR) was 0.925 (95% confidence interval (CI): 0.899–0.952), and the odds ratio (OR) and hazard ratio (HR) were 0.991 (95% CI: 0.881–0.942) and 0.801 (95% CI: 0.777–0.827) (Figure 3).

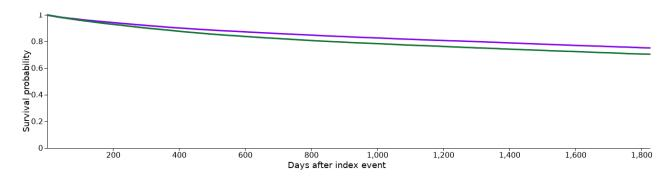


Figure 2. Kaplan–Meier survival curves for both cohorts. Cohort I (ICD-10 codes C00-C14 and statin medication; purple) and cohort II (ICD-10 codes C00-C14 without statin medication; green).

Cancers 2023, 15, 3093 6 of 10

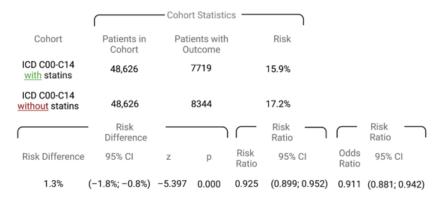


Figure 3. Risk of death, risk ratios, and odds ratio of cohort I (ICD codes C00–C14 with statin use) and cohort II (ICD codes C00–C14 without statin use).

4. Discussion

The present study investigated the relationship between statin medication on the five-year survival rate in HNC patients. To the best of the authors' knowledge, this study was the first to address this question by evaluating data retrospectively in larger cohorts. Our data indicate considerable benefits regarding the survival probability for HNC patients with statin medication compared to HNC patients without statin medication.

Recently, a growing interest in statins has arisen since statin use and its beneficial influence on cancer survival outcomes have been evaluated in previous studies [31–33]. In this context, most studies have revealed higher survival rates for patients with statin use, regardless of the cancer type [31–35]. Our retrospective study focused on patients with pre-diagnostic statin use that continued during the post-diagnostic stage, which makes the study comparable to the study design of most other studies [36,37] that have dealt with the influence of statins on cancer. Nevertheless, other findings suggest that statin use even after cancer diagnosis seems to be related to reducing overall and cancer-specific mortality [38], or even reveal that statin users after diagnosis had higher overall survival than those before diagnosis and current users [24]. Since this observation refers to patients with lung cancer, further studies might investigate whether the date of statin exposure and the influence on survival also applies to HNC patients. Besides statins, another effective cholesterol inhibitor has come into focus: ezetimibe, which is recommended in the current guidelines and increasingly used for the treatment of hypercholesterinemia, alone or in combination with statins, in the prevention of cardiovascular disease events [39–41]. Ezetimibe achieves its cholesterol-lowering effect by blocking the sterol transporter Niemann-Pick C1-Like 1 (NPC1L1), a key regulator of intestinal cholesterol uptake [39,42]. The latest in vitro and in vivo studies have shown that ezetimibe is capable of inhibiting prostate cancer [43] and pancreatic cancer, and protects against colitis-associated tumorigenesis [44]. Other cholesterol-lowering drugs, such as proprotein convertase subtilisin/kexin type 9 (PCSK9) inhibitors, seem to potentiate immune checkpoint therapy in cancer patients [45] and might even be used as a potential future therapeutic target in personalized cancer medicine [46]. Nevertheless, available studies still lack data about rarely used cholesterollowering medication. Therefore, further studies are required to investigate the influence of such medication on the survival of HNC patients.

Regarding HNC, our findings provide first clinical data on statin use and the prognostic value in HNC in a large cohort, and lead to the conclusion that statin use in HNC patients correlates with higher five-year survival. These findings support previous studies on the relationship between statin use and HNC [25–28]. In 2018, the first connection of statin use and improved overall and disease-specific survival in HPV-negative HNSCC patients, when compared to those who were not taking a statin at or before cancer diagnosis, was shown [27]. Getz et al. confirmed these findings for statin use and improved HNSCC overall survival and further compared the influence of statin medication on the outcome of

Cancers 2023. 15, 3093 7 of 10

HPV-negative and -positive HNSCC. Here, an inverse association between statin use and cancer-specific death was seen only in the HPV-positive cohort, which might be of interest in further studies. Since our study did not merely focus on HNSCC, but also on all HNC, the HPV-status might be negligible.

Additionally, our data support the results of various in vitro studies on the effect of statins on HNSCC cells [21,22,47] and allow translation into a clinical context. However, the obtained results need to be cautiously interpreted, as limitations of this study exist. Specifically, the TriNetX database was used to search for subjects with diagnoses (ICD-10 codes C00-C14), which presupposes the correct classification of the malignant neoplasia in the head and neck. Moreover, patients suffering from different subtypes, or even rare entities of HNC might be included in this study, leading to a certain risk of confounder bias. Furthermore, staging following the Union for International Cancer Control (UICC), clinical, histological, and molecular features, as well as the applied therapy have not been considered, despite the well-known influence on the probability of patients' survival [48–52]. Statins were regarded as one group, despite different potencies and dosages. Information about the duration of statin therapy was not available but in general, statins are administered on a long-term basis. Even though one-to-one matching was performed, a certain risk of confounder bias remained since no detailed data on tobacco use (total pack years), alcohol abuse (consumed alcohol units), race [53], secondary diagnosis [54,55], and HPV status [56,57] were available.

Nevertheless, due to the large cohorts of 48,626 patients for each group and by matching, these differences should have been levelled out to a certain extent. In addition, the quality of all data retrieved from the TriNetX database can be considered as high, as the database meets the strict requirements of the National COVID Cohort Collaborative N3C. Therefore, the beneficial effect of statin use on the survival of HNC patients presented in this study might lead to further research on this topic—and if the presented results could be confirmed, HNC treatment might benefit from the chemopreventive effect of statins.

5. Conclusions

Pre-diagnostic statin medication in HNC patients correlates with a higher survival probability after five years (75.19%) when compared to patients without statin use (70.48%). Accordingly, the risk of death was lower in patients with statin use (15.9% vs. 17.2%). Further research is required to confirm these findings, which might lead to new supplementary treatment options in HNC therapy.

Author Contributions: Conceptualization, S.P. and R.P.; methodology, S.P. and R.P.; software, S.P. and R.P.; validation, S.P., R.P. and J.W.; formal analysis, J.W. and S.N.; investigation, M.H., S.P. and J.W.; resources, S.P., M.H. and R.P.; data curation, J.W., S.N. and S.P.; writing—original draft preparation, J.W.; writing—review and editing, S.P., R.P., S.N. and M.H.; visualization, J.W. and S.P.; supervision, R.P. and M.H.; project administration, R.P.; funding acquisition, R.P. and M.H. All authors have read and agreed to the published version of the manuscript.

Funding: This research received no external funding

Institutional Review Board Statement: Not applicable.

Informed Consent Statement: Not applicable.

Data Availability Statement: Original data is available upon request.

Conflicts of Interest: The authors declare no conflict of interest.

References

1. Moura, A.C.; Assad, D.X.; Amorim Dos Santos, J.; Porto de Toledo, I.; Barra, G.B.; Castilho, R.M.; Squarize, C.H.; Guerra, E.N.S. Worldwide prevalence of PI3K-AKT-mTOR pathway mutations in head and neck cancer: A systematic review and meta-analysis. *Crit. Rev. Oncol. Hematol.* **2021**, *160*, 103284. [CrossRef]

2. Chow, L.Q.M. Head and Neck Cancer. N. Engl. J. Med. 2020, 382, 60–72. [CrossRef] [PubMed]

Cancers 2023, 15, 3093 8 of 10

3. Bray, F.; Ferlay, J.; Soerjomataram, I.; Siegel, R.L.; Torre, L.A.; Jemal, A. Global cancer statistics 2018: GLOBOCAN estimates of incidence and mortality worldwide for 36 cancers in 185 countries. *CA Cancer J. Clin.* **2018**, *68*, 394–424. [CrossRef] [PubMed]

- 4. Fitzmaurice, C.; Allen, C.; Barber, R.M.; Barregard, L.; Bhutta, Z.A.; Brenner, H.; Dicker, D.J.; Chimed-Orchir, O.; Dandona, R.; Dandona, L.; et al. Global, Regional, and National Cancer Incidence, Mortality, Years of Life Lost, Years Lived With Disability, and Disability-Adjusted Life-years for 32 Cancer Groups, 1990 to 2015: A Systematic Analysis for the Global Burden of Disease Study. *JAMA Oncol.* 2017, 3, 524–548. [CrossRef]
- 5. Chaturvedi, A.K.; Engels, E.A.; Anderson, W.F.; Gillison, M.L. Incidence trends for human papillomavirus-related and-unrelated oral squamous cell carcinomas in the United States. *J. Clin. Oncol.* **2008**, *26*, 612–619. [CrossRef] [PubMed]
- 6. Yang, J.; Li, C.; Shen, Y.; Zhou, H.; Shao, Y.; Zhu, W.; Chen, Y. Impact of statin use on cancer-specific mortality and recurrence: A meta-analysis of 60 observational studies. *Medicine* **2020**, *99*, 19596. [CrossRef] [PubMed]
- 7. Matusewicz, L.; Meissner, J.; Toporkiewicz, M.; Sikorski, A.F. The effect of statins on cancer cells—Review. *Tumour Biol.* **2015**, *36*, 4889–4904. [CrossRef]
- 8. Brown, M.S.; Faust, J.R.; Goldstein, J.L.; Kaneko, I.; Endo, A. Induction of 3-hydroxy-3-methylglutaryl coenzyme A reductase activity in human fibroblasts incubated with compactin (ML-236B), a competitive inhibitor of the reductase. *J. Biol. Chem.* **1978**, 253, 1121–1128. [CrossRef]
- 9. Manzoni, M.; Rollini, M. Biosynthesis and biotechnological production of statins by filamentous fungi and application of these cholesterol-lowering drugs. *Appl. Microbiol. Biotechnol.* **2002**, *58*, 555–564. [CrossRef]
- 10. Liu, H.; Liang, S.L.; Kumar, S.; Weyman, C.M.; Liu, W.; Zhou, A. Statins induce apoptosis in ovarian cancer cells through activation of JNK and enhancement of Bim expression. *Cancer Chemother. Pharm.* **2009**, *63*, 997–1005. [CrossRef]
- 11. Cheung, K.S.; Chan, E.W.; Wong, A.Y.S.; Chen, L.; Seto, W.K.; Wong, I.C.K.; Leung, W.K. Statins Were Associated with a Reduced Gastric Cancer Risk in Patients with Eradicated Helicobacter Pylori Infection: A Territory-Wide Propensity Score Matched Study. *Cancer Epidemiol. Biomark. Prev.* 2020, 29, 493–499. [CrossRef] [PubMed]
- 12. Hoque, A.; Chen, H.; Xu, X.C. Statin induces apoptosis and cell growth arrest in prostate cancer cells. *Cancer Epidemiol. Biomark. Prev.* **2008**, *17*, 88–94. [CrossRef] [PubMed]
- 13. Mehibel, M.; Ortiz-Martinez, F.; Voelxen, N.; Boyers, A.; Chadwick, A.; Telfer, B.A.; Mueller-Klieser, W.; West, C.M.; Critchlow, S.E.; Williams, K.J.; et al. Statin-induced metabolic reprogramming in head and neck cancer: A biomarker for targeting monocarboxylate transporters. *Sci. Rep.* **2018**, *8*, 16804. [CrossRef] [PubMed]
- 14. Galland, S.; Martin, P.; Fregni, G.; Letovanec, I.; Stamenkovic, I. Attenuation of the pro-inflammatory signature of lung cancerderived mesenchymal stromal cells by statins. *Cancer Lett.* **2020**, *484*, 50–64. [CrossRef]
- 15. Wang, K.H.; Liu, C.H.; Ding, D.C. Statins as Repurposed Drugs in Gynecological Cancer: A Review. *Int. J. Mol. Sci.* **2022**, 23, 13937. [CrossRef]
- 16. Ma, L.; Niknejad, N.; Gorn-Hondermann, I.; Dayekh, K.; Dimitroulakos, J. Lovastatin induces multiple stress pathways including LKB1/AMPK activation that regulate its cytotoxic effects in squamous cell carcinoma cells. *PLoS ONE* **2012**, 7, e46055. [CrossRef]
- 17. Dimitroulakos, J.; Marhin, W.H.; Tokunaga, J.; Irish, J.; Gullane, P.; Penn, L.Z.; Kamel-Reid, S. Microarray and biochemical analysis of lovastatin-induced apoptosis of squamous cell carcinomas. *Neoplasia* **2002**, *4*, 337–346. [CrossRef]
- 18. Niknejad, N.; Morley, M.; Dimitroulakos, J. Activation of the integrated stress response regulates lovastatin-induced apoptosis. *J. Biol. Chem.* **2007**, 282, 29748–29756. [CrossRef]
- 19. Takeda, I.; Maruya, S.; Shirasaki, T.; Mizukami, H.; Takahata, T.; Myers, J.N.; Kakehata, S.; Yagihashi, S.; Shinkawa, H. Simvastatin inactivates beta1-integrin and extracellular signal-related kinase signaling and inhibits cell proliferation in head and neck squamous cell carcinoma cells. *Cancer Sci.* **2007**, *98*, 890–899. [CrossRef]
- 20. Wang, W.; Le, W.; Cho, D.Y.; Hwang, P.H.; Upadhyay, D. Novel effects of statins in enhancing efficacy of chemotherapy in vitro in nasopharyngeal carcinoma. *Int. Forum Allergy Rhinol.* **2011**, *1*, 284–289. [CrossRef]
- 21. Gabryś, D.; Dörfler, A.; Yaromina, A.; Hessel, F.; Krause, M.; Oertel, R.; Baumann, M. Effects of lovastatin alone or combined with irradiation on tumor cells in vitro and in vivo. *Strahlenther Onkol.* **2008**, *184*, 48–53. [CrossRef]
- 22. Mantha, A.J.; Hanson, J.E.; Goss, G.; Lagarde, A.E.; Lorimer, I.A.; Dimitroulakos, J. Targeting the mevalonate pathway inhibits the function of the epidermal growth factor receptor. *Clin. Cancer Res.* **2005**, *11*, 2398–2407. [CrossRef]
- 23. Zhang, Y.; Liang, M.; Sun, C.; Qu, G.; Shi, T.; Min, M.; Wu, Y.; Sun, Y. Statin Use and Risk of Pancreatic Cancer: An Updated Meta-analysis of 26 Studies. *Pancreas* **2019**, *48*, 142–150. [CrossRef] [PubMed]
- 24. Chen, Y.; Li, X.; Zhang, R.; Xia, Y.; Shao, Z.; Mei, Z. Effects of statin exposure and lung cancer survival: A meta-analysis of observational studies. *Pharm. Res.* **2019**, *141*, 357–365. [CrossRef] [PubMed]
- 25. Gupta, A.; Stokes, W.; Eguchi, M.; Hararah, M.; Amini, A.; Mueller, A.; Morgan, R.; Bradley, C.; Raben, D.; McDermott, J.; et al. Statin use associated with improved overall and cancer specific survival in patients with head and neck cancer. *Oral Oncol.* **2019**, 90, 54–66. [CrossRef]
- 26. Bourguillon, R.O.; Stokes, W.A.; Dorth, J.; Schmitt, N.C. Repurposing Statin Drugs to Decrease Toxicity and Improve Survival Outcomes in Head and Neck Cancer. *OTO Open* **2021**, *5*, 2473974X211065715. [CrossRef] [PubMed]
- 27. Lebo, N.L.; Griffiths, R.; Hall, S.; Dimitroulakos, J.; Johnson-Obaseki, S. Effect of statin use on oncologic outcomes in head and neck squamous cell carcinoma. *Head Neck* **2018**, *40*, 1697–1706. [CrossRef] [PubMed]
- 28. Getz, K.R.; Bellile, E.; Zarins, K.R.; Rullman, C.; Chinn, S.B.; Taylor, J.M.G.; Rozek, L.S.; Wolf, G.T.; Mondul, A.M. Statin use and head and neck squamous cell carcinoma outcomes. *Int. J. Cancer* **2021**, *148*, 2440–2448. [CrossRef]

Cancers 2023, 15, 3093 9 of 10

29. Heym, M.; Heiland, M.; Preissner, R.; Huebel, C.; Nahles, S.; Schmidt-Westhausen, A.M.; Preissner, S.; Hertel, M. The risk of oral squamous cell carcinoma in patients with and without somatoform disorders including bruxism: A retrospective evaluation of 309,278 individuals. *Front. Oncol.* 2022, 12, 1080492. [CrossRef]

- 30. Hertel, M.; Hagedorn, L.; Schmidt-Westhausen, A.M.; Dommisch, H.; Heiland, M.; Preissner, R.; Preissner, S. Comparison of five-year survival rates among patients with oral squamous cell carcinoma with and without association with syphilis: A retrospective case-control study. *BMC Cancer* 2022, 22, 454. [CrossRef]
- 31. Zhao, G.; Ji, Y.; Ye, Q.; Ye, X.; Wo, G.; Chen, X.; Shao, X.; Tang, J. Effect of statins use on risk and prognosis of breast cancer: A meta-analysis. *Anticancer Drugs* **2022**, *33*, e507–e518. [CrossRef] [PubMed]
- 32. Zhong, S.; Zhang, X.; Chen, L.; Ma, T.; Tang, J.; Zhao, J. Statin use and mortality in cancer patients: Systematic review and meta-analysis of observational studies. *Cancer Treat Rev.* **2015**, *41*, 554–567. [CrossRef] [PubMed]
- 33. Li, Y.; He, X.; Ding, Y.; Chen, H.; Sun, L. Statin uses and mortality in colorectal cancer patients: An updated systematic review and meta-analysis. *Cancer Med.* **2019**, *8*, 3305–3313. [CrossRef]
- 34. Raval, A.D.; Thakker, D.; Negi, H.; Vyas, A.; Kaur, H.; Salkini, M.W. Association between statins and clinical outcomes among men with prostate cancer: A systematic review and meta-analysis. *Prostate Cancer Prostatic Dis.* **2016**, *19*, 151–162. [CrossRef]
- 35. Gray, R.T.; Coleman, H.G.; Hughes, C.; Murray, L.J.; Cardwell, C.R. Statin use and survival in colorectal cancer: Results from a population-based cohort study and an updated systematic review and meta-analysis. *Cancer Epidemiol.* **2016**, *45*, 71–81. [CrossRef] [PubMed]
- Nayan, M.; Punjani, N.; Juurlink, D.N.; Finelli, A.; Austin, P.C.; Kulkarni, G.S.; Uleryk, E.; Hamilton, R.J. Statin use and kidney cancer survival outcomes: A systematic review and meta-analysis. Cancer Treat Rev. 2017, 52, 105–116. [CrossRef]
- 37. Wang, J.; Li, X. Impact of statin use on the risk and prognosis of hepatocellular carcinoma: A meta-analysis. *Eur. J. Gastroenterol. Hepatol.* **2021**, 33, 1603–1609. [CrossRef]
- 38. Cai, H.; Zhang, G.; Wang, Z.; Luo, Z.; Zhou, X. Relationship between the use of statins and patient survival in colorectal cancer: A systematic review and meta-analysis. *PLoS ONE* **2015**, *10*, e0126944. [CrossRef]
- 39. Gu, J.; Zhu, N.; Li, H.F.; Zhang, C.J.; Gong, Y.Z.; Liao, D.F.; Qin, L. Ezetimibe and Cancer: Is There a Connection? *Front. Pharm.* **2022**, *13*, 831657. [CrossRef]
- 40. Ouchi, Y.; Sasaki, J.; Arai, H.; Yokote, K.; Harada, K.; Katayama, Y.; Urabe, T.; Uchida, Y.; Hayashi, M.; Yokota, N.; et al. Ezetimibe Lipid-Lowering Trial on Prevention of Atherosclerotic Cardiovascular Disease in 75 or Older (EWTOPIA 75): A Randomized, Controlled Trial. *Circulation* 2019, 140, 992–1003. [CrossRef]
- 41. Mourikis, P.; Zako, S.; Dannenberg, L.; Nia, A.M.; Heinen, Y.; Busch, L.; Richter, H.; Hohlfeld, T.; Zeus, T.; Kelm, M.; et al. Lipid lowering therapy in cardiovascular disease: From myth to molecular reality. *Pharmacol. Ther.* **2020**, *213*, 107592. [CrossRef] [PubMed]
- 42. Luo, J.; Yang, H.; Song, B.L. Mechanisms and regulation of cholesterol homeostasis. *Nat. Rev. Mol. Cell Biol.* **2020**, 21, 225–245. [CrossRef] [PubMed]
- 43. Solomon, K.R.; Pelton, K.; Boucher, K.; Joo, J.; Tully, C.; Zurakowski, D.; Schaffner, C.P.; Kim, J.; Freeman, M.R. Ezetimibe is an inhibitor of tumor angiogenesis. *Am. J. Pathol.* **2009**, 174, 1017–1026. [CrossRef]
- 44. He, J.; Shin, H.; Wei, X.; Kadegowda, A.K.; Chen, R.; Xie, S.K. NPC1L1 knockout protects against colitis-associated tumorigenesis in mice. *BMC Cancer* **2015**, *15*, 189. [CrossRef]
- 45. Liu, X.; Bao, X.; Hu, M.; Chang, H.; Jiao, M.; Cheng, J.; Xie, L.; Huang, Q.; Li, F.; Li, C.Y. Inhibition of PCSK9 potentiates immune checkpoint therapy for cancer. *Nature* **2020**, *588*, 693–698. [CrossRef] [PubMed]
- 46. Bhattacharya, A.; Chowdhury, A.; Chaudhury, K.; Shukla, P.C. Proprotein convertase subtilisin/kexin type 9 (PCSK9): A potential multifaceted player in cancer. *Biochim. Biophys. Acta Rev. Cancer* 2021, 1876, 188581. [CrossRef] [PubMed]
- 47. Pavan, L.M.; Rêgo, D.F.; Elias, S.T.; De Luca Canto, G.; Guerra, E.N. In vitro Anti-Tumor Effects of Statins on Head and Neck Squamous Cell Carcinoma: A Systematic Review. *PLoS ONE* **2015**, *10*, e0130476. [CrossRef]
- 48. Winquist, E.; Agbassi, C.; Meyers, B.M.; Yoo, J.; Chan, K.K.W. Systemic therapy in the curative treatment of head and neck squamous cell cancer: A systematic review. *J. Otolaryngol. Head Neck Surg.* **2017**, *46*, 29. [CrossRef]
- 49. Wushou, A.; Hou, J.; Zhao, Y.J.; Miao, X.C. Postoperative adjuvant radiotherapy improves loco-regional recurrence of head and neck mucosal melanoma. *J. Cranio-Maxillo-Facial Surg.* **2015**, *43*, 553–558. [CrossRef]
- 50. Habib, A. Management of advanced hypopharyngeal carcinoma: Systematic review of survival following surgical and non-surgical treatments. *J. Laryngol. Otol.* **2018**, *132*, 385–400. [CrossRef]
- 51. Reiersen, D.A.; Pahilan, M.E.; Devaiah, A.K. Meta-analysis of treatment outcomes for sinonasal undifferentiated carcinoma. *Otolaryngol. Head Neck Surg.* **2012**, 147, 7–14. [CrossRef] [PubMed]
- 52. Sahovaler, A.; Krishnan, R.J.; Yeh, D.H.; Zhou, Q.; Palma, D.; Fung, K.; Yoo, J.; Nichols, A.; MacNeil, S.D. Outcomes of Cutaneous Squamous Cell Carcinoma in the Head and Neck Region With Regional Lymph Node Metastasis: A Systematic Review and Meta-analysis. *JAMA Otolaryngol. Head Neck Surg.* 2019, 145, 352–360. [CrossRef]
- 53. Russo, D.P.; Tham, T.; Bardash, Y.; Kraus, D. The effect of race in head and neck cancer: A meta-analysis controlling for socioeconomic status. *Am. J. Otolaryngol.* **2020**, *41*, 102624. [CrossRef] [PubMed]
- 54. Takenaka, Y.; Takemoto, N.; Oya, R.; Inohara, H. Prognostic impact of sarcopenia in patients with head and neck cancer treated with surgery or radiation: A meta-analysis. *PLoS ONE* **2021**, *16*, e0259288. [CrossRef] [PubMed]

Cancers 2023, 15, 3093 10 of 10

55. Van der Elst, S.; Bardash, Y.; Wotman, M.; Kraus, D.; Tham, T. The prognostic impact of depression or depressive symptoms on patients with head and neck cancer: A systematic review and meta-analysis. *Head Neck* **2021**, 43, 3608–3617. [CrossRef] [PubMed]

- 56. O'Rorke, M.A.; Ellison, M.V.; Murray, L.J.; Moran, M.; James, J.; Anderson, L.A. Human papillomavirus related head and neck cancer survival: A systematic review and meta-analysis. *Oral Oncol.* **2012**, *48*, 1191–1201. [CrossRef]
- 57. Koyanagi, Y.N.; Matsuo, K.; Ito, H.; Wakai, K.; Nagata, C.; Nakayama, T.; Sadakane, A.; Tanaka, K.; Tamakoshi, A.; Sugawara, Y.; et al. Cigarette smoking and the risk of head and neck cancer in the Japanese population: A systematic review and meta-analysis. *Jpn. J. Clin. Oncol.* **2016**, *46*, 580–595. [CrossRef]

Disclaimer/Publisher's Note: The statements, opinions and data contained in all publications are solely those of the individual author(s) and contributor(s) and not of MDPI and/or the editor(s). MDPI and/or the editor(s) disclaim responsibility for any injury to people or property resulting from any ideas, methods, instructions or products referred to in the content.